

Franckh-Kosmos Verlags-GmbH & Co. KC, Pfizerstr. 5-7, 7018& Stuttgart, Germany. | +48, 010 711 2191-343 Thames & Kosmos, 89 Ship St., Providence, RI, 02903, USA. | 1-800-587-2872 Thames & Kosmos UK LP, Cranbrook, Kent, TN17 3HE, United Kingdom. | 01580 713000



KIT CONTENTS

What's in your expansion pack:

















Checklist:

J	No.	Description	Quantity	Part No.
O	1	Sheet with	1	726192
		nano-adhesive pads		
0	2	Adapter	4	726603
0	3	Track	2	726605
0	4	Track bridge	1	726606
0	5	Trampoline frame	1	726643
0	6	Trampoline band	1	726644
0	7	Metal marble	2	726604

Good to know!

You can reorder extra nano-adhesive pads and metal marbles from our website.





You will also need a Gecko Run Starter Set. Its instructions contain all the information about the components and the instructions for safe handling of the Gecko Run parts.

WARNING!

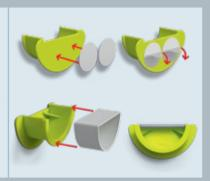
Not suitable for children under 3 years. Choking hazard small parts and small balls may be swallowed or inhaled. Keep the packaging and instructions as they contain important information.



YOUR NEW TRICK


Trampoline

The trampoline makes your marbles bounce and fly. To prepare, stick two nano-adhesive pads to the back of the trampoline, then remove the thin foils from the nano-adhesive sides. Then, stretch the trampoline band around the frame.



TIPS AND TRICKS

Set up a small test track to get a feel for the trampoline's bouncing abilities. Combine the trampoline with the funnel from your starter set to increase your chances of catching the flying marbles.



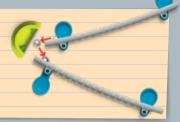
How to care for your trampoline

- Remove the trampoline band from the frame if you will not be playing with it for a while.
- Do not expose the band to bright sun or high temperatures for extended periods of time.



* TIP

YOU DO NOT ALWAYS HAVE TO MOUNT YOUR TRAMPOLINE HORIZONTALLY. YOU CAN HANG IT DIAGONALLY OR UPSIDE DOWN. IF YOU HANG IT AS SHOWN, IT WILL SEND THE MARBLE TO THE LOWER TRACK



© 2023 Franckh-Kosmos Verlags-GmbH & Co. KG • Pfizerstrasse 5-7 • 70184 Stuttgart, DE This work, including all its parts, is copyright protected. Any use outside the specific limits of the copyright law is prohibited and punishable by law without the consent of the publisher. This applies specifically to reproductions, translations, microfilming, and storage and processing in electronic systems and networks. We do not guarantee that all material in this work is free from other copyright or other protection.

Concept: Richard Schmising

Editorial: Richard Schmising

Technical product development: Dervl Tiahia

Product design: Manuel Avdt, avdtdesign, Pforzheim

Design concept for instructions: Atelier Bea Klenk, Berlin

Layout of packaging and instructions: Michael Schlegel, Würzburg

English manual editing: Hannah Mintz, Ted McGuire

3D illustrations for instructions and packaging: Andreas Resch

Design concept & packaging design: Peter Schmidt Group, Hamburg

Additional graphics and layout: Dan Freitas

1st Edition © 2023 Thames & Kosmos, LLC, Providence, RI, USA

 $Thames\,\&\,Kosmos@\,is\,a\,registered\,trademark\,of\,Thames\,\&\,Kosmos,\,LLC.$

Distributed in North America by Thames & Kosmos, LLC. Providence, RI 02903

Phone: 800-587-2872; Web: www.thamesandkosmos.com

Distributed in United Kingdom by Thames & Kosmos UK LP. Cranbrook, Kent TN17 3HE

Phone: 01580 713000: Web: www.thamesandkosmos.co.uk

We reserve the right to make technical changes.

Printed in Germany/Imprimé en Allemagne

Do you have any questions? Our customer service team would be glad to help you!

Thames & Kosmos US Email: support@ thamesandkosmos.com Phone: 1-800-587-2872 Thames & Kosmos UK Web: thamesandkosmos. co.uk Phone: 01580 713000